

# Programmable DC Electronic Loads 8500B Series



The 8500B Series programmable DC electronic loads improve upon all aspects of its predecessor while maintaining dependability at a value price. A set of comprehensive functions make these loads a versatile tool for testing and evaluating DC power supplies, DC-DC converters, batteries, battery chargers, and photovoltaic arrays.

List mode, transient mode, automatic test mode, and battery test mode offer a variety of test tools for lab or production line applications. Continuously switching and pulsing load conditions put a dynamically changing load on DC sources. Load behavior can be triggered internally, externally, or remotely from the included application software.

Contained in a compact benchtop form factor, these loads operate in constant current (CC), constant voltage (CV), constant resistance (CR), or constant power (CW) mode. Internal memory allows for 100 sets of user configurable parameters such as voltage, current, slew rate and width for quick system recall.

#### **Special applications**

- Performance verification of photovoltaic solar panels
- CR-LED mode to simulate loading behavior and test LED drivers
- Fuel and solar cell tests
- Battery test and power supply evaluations

#### Features and benefits

- Maximum input power I500 W
- CC/CV/CR/CW operating modes
- I6-bit voltage and current measurement system providing up to 0.1 mV / 0.1 mA resolution
- Transient mode up to 10 kHz in CC mode
- List mode function for custom step sequences
- Supports both SCPI and backwards compatible 8500 series protocol
- Store and recall up to 100 instrument settings

#### Features and benefits (cont.)

- Adjustable slew rate in CC mode
- Flexible triggering options via front panel, external input, timer, or bus

8514B only

- Built-in battery test function, specify cut-off voltage, capacity level, and time
- Test modes to validate the OCP/OPP protection functions of a power supply
- OVP/OCP/OPP/OTP including local and remote reverse voltage (LRV/RRV) protection
- Remote sense
- Short-circuit test
- Analog current monitoring
- Two thermostatically controlled fans (linear-speed control to minimize noise)
- Integrated meter measures voltage, current, & power
- Rack-mountable

Model	8542B	8500B	8502B	8510B	8514B
Power	150 W	300 W	300 W	600 W	1500 W
Rated Voltage	150 V	150 V	500 V	120 V	120 V
Rated Current	30 A	30 A	15 A	120 A	240 A
I/O Interface		USB, RS232			
Form Factor		2U			

Programmable DC Electronic Loads 8500B Series


### ▶ Models 8542B, 8500B, 8502B and 8510B

### **Front panel**



### **Rear panel**

Line voltage switch Current monitor BNC output



#### **Remote sense and trigger** Compensate for voltage drops due to load wire resistance. Two


connections for remote TTL trigger input signal.

**DB9 interface connection** Serial interface connector for remote communication


Programmable DC Electronic Loads 8500B Series

### ▶ Model 8514B

### **Front panel**



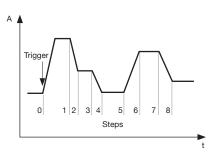
**Rear panel** 



spade type for full current connections

# **Flexible operation**

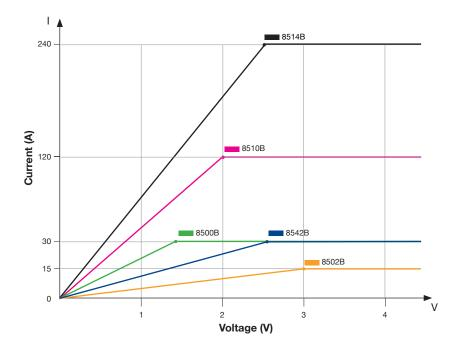
#### List mode



List mode lets you generate more complex sequences of input changes with several different levels. Save up to 7 groups of list files to internal memory for recall and set parameters including step counts (range 2 to 84), width time of a single step (minimum 20  $\mu$ s), step value, and slope.

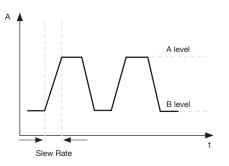
#### Low voltage operation

The 8500B Series can operate at low voltages for applications in fuel cell and solar cell testing.



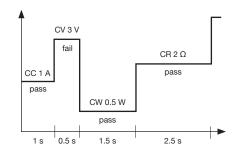
Typical minimum operating voltage at full scale current						
8542B	8500B	8502B	8510B	8514B		
2.5 V	1.4 V	3 V	2 V	2.5 V		

#### Transient operation



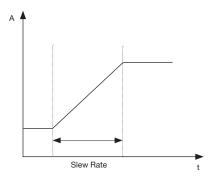
Transient operation to periodically switch between two load levels. A power supply's regulation and transient characteristic can be evaluated by monitoring the supply's output voltage under varying combinations of load levels, frequency, duty cycle, and slew rate. These combinations are all controllable in the continuous, pulse, and toggled modes.

#### Automatic test mode



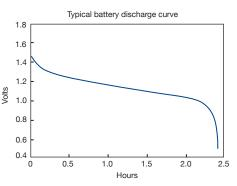
Execute multiple test sequences in automatic test mode. Up to 100 different sequences can be linked to run steps of various operating modes and load conditions.

#### Adjustable slew rate



In CC mode, users can control the rate or slope of the change in current in a transient response test. Set the slew rate as slow as 0.0001 A/ $\mu$ s or as fast as 1 A/ $\mu$ s depending on the model and selected current range.

#### **Battery test function**



Built-in battery test function to calculate the Ah characteristic and capacity of a battery using a fixed current load discharge. Specify stop conditions for cut-off voltage, capacity level, and time up to 27 hours. Programmable DC Electronic Loads 8500B Series

## **Remote control and programming**

#### **Battery test software**

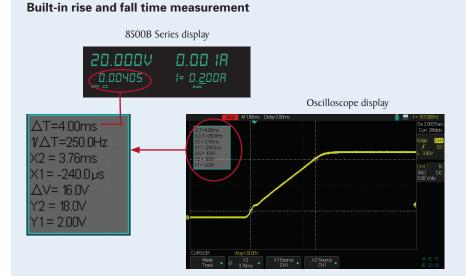


Couple the 8500B load with power supplies such as the 9115 or 9200 series to perform charge/ discharge tests on batteries.

### TTL to USB serial interface



Included adapter (IT-EI32B) for 8542B, 8500B, 8502B, and 8510B models.

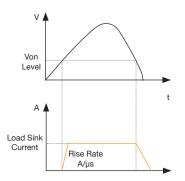


The 8500B Series can measure the rise or fall time from a specified start and stop voltage level of the measured input without the need for an oscilloscope. This function can also be used as an internal timer to count how long the input has been enabled.

#### **External monitoring interface**

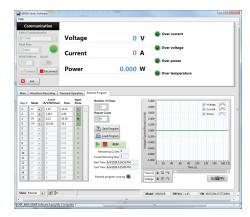
A BNC output is available on the rear for monitoring the current with a 0 to 10 V output signal. Connect an external voltmeter or oscilloscope to observe changes in input current.

#### Voltage-on (Von) latch operation



Control the input turn on state for the DC electronic load by configuring the Von latch functions. This can be used to start and stop discharging of a battery or other power source once a specified voltage level is reached.

#### **Application software**



PC software is provided for front panel emulation, generating and executing test sequences, or logging measurement data without the need to write source code. Additionally, this application software integrates with NI Data Dashboard for LabVIEW applications, allowing users to create a custom dashboard on a tablet computer or smart phone to remotely monitor 8500B Series DC loads.

- Remote monitoring on iOS, Android or Windows 8 compatible tablets or smartphones
- Log voltage, current, and power values with timestamp
- Run transient operation and list mode programs remotely
- Create an unlimited number of external list files to be executed from PC memory

#### **SCPI and Legacy Protocol**

The 8500B series supports the SCPI protocol which is the industry standard for remote communication. The 8500B series also maintains backward compatibility for system integrators still using the legacy 8500 series proprietary (26 byte) protocol.

# **Specifications**

Note: All specifications apply to the unit after a temperature stabilization time of 30 minutes over an ambient temperature range of 23 °C ± 5 °C.

Model		8542B	8500B	8502B	8510B	8514B	
		03420	03000	03020	00100		
Input ratings		0 + 150 1/	0 1 150 1/	0 + 500 1/	0 + 120 1/	0 + 120 \/	
Input voltage		0 to 150 V	0 to 150 V	0 to 500 V	0 to 120 V	0 to 120 V	
Input current	Low	0 to 3 A	0 to 3 A	0 to 3 A	0 to 12 A	0 to 24 A	
	High	0 to 30 A	0 to 30 A	0 to 15 A	0 to 120 A	0 to 240 A	
Input power	1	150 W	300 W	300 W	600 W	1500 W	
Minimum operating voltage	Low	0.25 V at 3 A	0.14 V at 3 A	0.6 V at 3 A	0.2 V at 12 A	0.25 V at 24 A	
in operating rotage	High	2.5 V at 30 A	I.4 V at 30 A	3 V at 15 A	2 V at I20 A	2.5 V at 240 A	
CV mode							
Range	Low	0.1 to 18 V		0.1 to 50 V	0.1 to 18 V		
Kallge	High	0.1 to 150 V		0.1 to 500 V	0.1 to 120 V		
Desclution	Low			I	mV		
Resolution	High	I0 mV					
	Low	±(0.05% + 0.02% FS)					
Accuracy	High	±(0.05% + 0.025% FS)					
CC mode							
_	Low	0 to	3 A	0 to 3 A	0 to 12 A	0 to 24 A	
Range	High	0 to 30 A		0 to 15 A	0 to 120 A	0 to 240 A	
	Low	0.1 mA			I mA	I mA	
Resolution	High	l mA			I0 mA	10 mA	
	Low	$\pm (0.05\% + 0.05\% FS)$					
Accuracy	High	$\pm (0.05\% \pm 0.05\% FS)$					
CR mode				_(0.00)0			
	Low	0.05 Ω to 10 Ω		0.3 Ω to 10 Ω	0.05 Ω to 10 Ω	0.05 Ω to 10 Ω	
Range	High	10 Ω to	7.5 kΩ	10 Ω to 7.5 kΩ	10 Ω to 7.5 kΩ	10 Ω to 7.5 kΩ	
Resolution	0						
Accuracy	Low						
(Input Current $\geq$ FS 10%,	LOW	0.01% + 0.08 S (0.01% + 12.5 Ω)					
Input Voltage ≥ FS 10%)	High	0.01% + 0.0008 S (0.01% + 1250 Ω)					
CW mode	1	I					
Range		150 W	300 W	300 W	600 W	1500 W	
Resolution		I0 mW	I0 mW	I0 mW	I0 mW	I0 MW	
Accuracy (Input Current ≥ FS 10%, Input Voltage ≥ FS 10%)		±(0.2% + 0.2% FS)	±(0.1% +	0.1% FS)	±(0.2% + 0.2% FS)		
Transient mode (CC mode)	)						
TI & T2 <sup>(I)</sup>		50 μs to 3600 s/Resolution: I μs			100 μs to 3600 s/Resolution: I μs		
		5 µs ± 100 ppm			10 μs ± 100 ppm		
Accuracy							
Accuracy Slew rate <sup>(2)</sup>	Low	0.000I to		0.0001 to 0.2 A/µs	0.001 to 0.2 A/µs	0.001 to 0.3 A/µs	

(1) Fast pulse trains with large transitions may not be achievable.

(2) The slew rate specifications are not warranted but are descriptions of typical performance. The actual transition time is defined as the time for the input to change from 10% to 90%, or vice versa, of the programmed current values. In case of very large load changes, e.g. from no load to full load, the actual transition time will be larger than the expected time. The load will automatically adjust the slew rate to fit within the range (high or low) that is closest to the programmed value.

# **Specifications (continued)**

Model		8542B	8500B	8502B	8510B	8514B	
Readback voltage							
Low		0 to 18 V		0 to 50 V	0 to 18 V		
Range	High	0 to 150 V		0 to 500 V	0 to 120 V		
	Low	0.1	mV	I mV	0.1	mV	
Resolution		l mV		I0 mV	l mV		
Accuracy				±(0.05%	5 + 0.05% FS)		
Readback current							
	Low	0 to 3 A		0 to 3 A	0 to 12 A	0 to 24 A	
Range	High	0 to 30 A		0 to 15 A	0 to 120 A	0 to 240 A	
	Low	0.1 mA		1	l m	nA	
Resolution	High		I mA		I0 mA		
Accuracy	0	±(0.05% + 0.05% FS)					
Readback power	I						
Range		150 W	300 W	300 W	600 W	1500 W	
Resolution		IO mW		0 mW			
Accuracy		±(0.1% + 0.1% FS)		±(0.2% +	±(0.2% + 0.2% FS)		
Protection range (typical)	I						
OPP		160 W	320 W	320 W	620 W	1550 W	
	Low	3.3	3 A	3.3 A	I3 A	26.7 A	
OCP	High	33 A		16 A	I30 A	267 A	
OVP		160 V		530 V	125 V	125 V	
OTP		I85 °F (85 °C)			203 °F (95 °C)	185 °F (85 ℃)	
Short circuit (typical)	I						
	Low	3.3 A	3.3 A	3.3 A	13 A	26.7 A	
Current (CC)	High	33 A	33 A	16 A	I30 A	267 A	
Voltage (CV)					0 V		
Resistance (CR)		80 mΩ	40 mΩ	180 mΩ	I5 mΩ	8 mΩ	
General	I						
Input terminal impedance	(typical)	150	kΩ	ΙΜΩ	150	kΩ	
AC input		II0 V/220 V ±10%, 50/60 Hz					
I/O Interface		DB9 (TTL) with TTL to USB serial adapter USB, RS232					
	Operating	32 °F to I04 °F (0 °C to 40 °C)					
Temperature Stora		I4 °F to I40 °F (-10 °C to 60 °C)					
Humidity		Indoor use, ≤ 95 %					
Safety		EN 61010-1:2010, Low Voltage Directive (LVD) 2014/35/EU					
Electromagnetic compatibility		EN6I326-I:20I3, CISPR II, EN 6I000-3-2:20I4, EN6I000-3-3:20I3, EMC Directive 20I4/30/EU					
Dimensions (W x H x D)		8.5" x 3.5" x 14" (214.5 x 88.2 x 354.6 mm)			8.5" x 3.5" x 18.5" (214.5 x 88.2 x 470 mm)	17.2" x 3.5" x 18.5" (436.5 x 88.2 x 470 mm)	
Weight		IO.3 lbs (4.7 kg) IS.8 lbs (7.2 kg) 45 lbs (20.5 kg)					
Warranty		3 years					
Standard accessories		Power cord, USB cable, certificate of calibration, USB to TTL serial converter IT-EI32B <sup>(3)</sup> , rack-mount ears <sup>(4)</sup>					
Optional accessories		TLPWRI high current test leads, IT-EISI rackmount kit					
	<b>C</b> 3		1	Li vviti nign current tes			

(3) Standard for 8542B, 8500B, 8502B, and 8510B models only. (4) Standard for 8514B only.

# About B&K Precision

For more than 70 years, B&K Precision has provided reliable and value-priced test and measurement instruments worldwide.

Our headquarters in Yorba Linda, California houses our administrative and executive functions as well as sales and marketing, design, service, and repair. Our European customers are most familiar with B&K through our French subsidiary, Sefram. Engineers in Asia know us through our B+K Precision Taiwan operation. The independent service centers in Singapore and Brasil service customers in Singapore, Malaysia, Vietnam, Indonesia and South America, respectively.



# **Quality Management System**

B&K Precision Corporation is an ISO9001 registered company employing traceable quality management practices for all processes including product development, service, and calibration.

# Video Library

View product overviews, demonstrations, and application videos in English, Spanish and Portuguese.

http://www.youtube.com/user/BKPrecisionVideos

# **Product Applications**

Browse all of our supported product and mobile applications. http://bkprecision.com/product-applications

ISO9001:2015

Certification body NSF-ISR Certificate number 6Z241-IS8

